

Image Compression using Classical and Lifting based Wavelets

M.S. Abdullah¹, N. Subba Rao²

M.Tech Student, DSCE, Quba College of Engineering, Venkatachalam, India¹

Associate Professor, Department of ECE, Quba College of Engineering, Venkatachalam, India²

Abstract: In this paper the use of classical and lifting based wavelets for image compression was presented. Both classical and lifting based wavelets are considered. Classical wavelets considered in this work are Haar wavelet, Daubechie wavelet, Coiflet wavelet, Biorthognal wavelet, Demeyer wavelet, and Symlet wavelet. Lifting based wavelet transforms considered are (5,3) and (9,7). Large number of images, including both color and monochrome images are considered. These wavelet transforms are used to compress the input images by Set Partitioning In Hierarchical Trees (SPIHT) algorithm and by incorporating lifting concepts. SPIHT is a new algorithm based on wavelet transform which is gaining attention due to many potential commercial advantages in the area of image compression. The SPIHT coder is also a refined version of the EZW algorithm and is a powerful image compression algorithm, that produces an embedded bit stream, in which the best reconstructed images, shows a significant compression improvement as well as an increased PSNR.

Keywords: Image compression, SPIHT, Wavelet, Lifting Scheme

I. INTRODUCTION

successful applications of the wavelet transform. Mature wavelet based image coders like the JPEG2000 standard [1] are available, gaining popularity, and easily outperform active research on multimedia data compression techniques traditional coders based on the discrete cosine transform (DCT) like JPEG [2]. Unlike in DCT based image compression, however, the performance of a wavelet based image coder depends to a large degree on the choice of the wavelet. This problem is usually handled by using standard wavelets that are not specially adapted to a given image, but that are known to perform well on photographic images.

However, many common classes of images do not have the same statistical properties as photographic images, such as fingerprints, medical images, scanned documents and satellite images. The standard wavelets used in image coders often do not match such images resulting in decreased compression or image quality. Moreover non-photographic images are often stored in large databases of similar images, making it worthwhile to find a specially adapted wavelet for them.

Memory and bandwidth are the prime constraints in image storage and transmission applications. One of the major challenges in enabling mobile multimedia data services will be the need to process and wirelessly transmit a very large volume of data. While significant improvements in achievable bandwidth are expected with future wireless access technologies, improvements in battery technology will lag the rapidly growing energy requirements of future some decision criterion which depends on the local wireless data services.

Copyright to IJARCCE

Image compression is one of the most important and One approach to mitigate this problem is to reduce the volume of multimedia data transmitted over the wireless channel via data compression techniques. This has motivated such as JPEG [3, 4], JPEG 2000 [5, 6] and MPEG [7]. These approaches concentrate on achieving higher compression ratio without sacrificing the quality of the image. However these efforts ignore the energy consumption during compression and RF transmission. Since images will constitute a large part of future wireless data, the thesis aim on developing energy efficient and adaptive image compression and communication techniques. Based on wavelet image compression, energy efficient multi-wavelet image transform is a technique developed to eliminate computation of certain high-pass coefficients of an image.his document is a template.

II. RELATED WORK

Wavelet transforms have received significant attention in many fields, such as mathematics, digital signal and image processing, because of their ability to represent and analyze data. This work is intended to summarize important developments and recent progress in the areas where novel wavelet processing concepts are incorporated into optics research [8] and we present the construction of adaptive wavelets by means of an extension of the lifting scheme [9]. The basic idea is to choose the update filters according to characteristics of the input signal. We show that these adaptive schemes yield lower entropies than schemes with www.ijarcce.com 3193



fixed update filters, a property that is highly relevant in the context of compression. This work also describes a low cost board to support a video compression, restoration and filters system in real time processing [10]. This wave Net board has been optimized for wavelet-based image and video compression and enhancement techniques. The algorithm for the Non-Standard Decomposition and the Standard Decomposition are both of outstandingly low computational complexity with the Non-Standard being slightly quicker. The results show that the Non Standard Decomposition in conjunction with the Haar Wavelet is an excellent choice as the algorithmic base for a software-only codec [11].

The wavelet transform, defined by Yves Meyer and J. Lemarie offers good localization in both, space and frequency domains and can be implemented by fast algorithms. Since the discrete wavelet transform (DWT) was presented by Mallat, many researchers on signal analysis and image compression have derived fruitful results due to its well time-frequency decomposition. Recently, a new wavelet construction called lifting scheme, has been developed by Wim Sweldens and Ingrid Daubechies [12]. It has other applications, such as the possibility of defining a wavelet-like transform that maps integers to integers [13]. This method has gained increasing interest in scientific community, due to its reduced computational complexity by first factoring a classical wavelet filter into lifting steps.

A number of adaptive wavelet transforms based on the lifting scheme have been proposed in the literature. Taubman [14] developed adaptive wavelet transforms to modify the prediction step by using the properties of the image. Since this predictor takes into account the fact that the discontinuities in images tend to occur along continuous curves, such adaptation of the predictor makes the transform non-linear [15] and [16]. Exploiting local orientation information at edge boundaries, Calypoole et al. [17] have proposed a prediction operator based on the local properties of the image. In [18] they described an adaptive polyphase structure based on the reduction of the variance. In [19] they first calculate the optimal predictors, by minimizing the predictor filters with adaptive update filters.

This work is based on applying the update adaptive wavelet filter presented in [20] to lossy image compression. The approach taken in this paper differs from other adaptive schemes found in the literature in the sense that no book keeping is required in order to have perfect reconstruction. The choice of the update-lifting filter is triggered by a binary threshold criterion based on a generalized gradient that is chosen in such a way that it only smooths homogeneous regions [21]. In this paper, we present (5,3) and (9,7) lifting based wavelet transforms for improved image compression.

III. TRADITIONAL WAVELETS

A. Haar wavelet

The Haar sequence was proposed in 1909 by Alfréd Haar. Haar used these functions to give an example of a countable orthonormal system for the space of square-integrable functions on the real line. The study of wavelets, and even the term "wavelet", did not come until much later. As a special case of the Daubechies wavelet, it is also known as D2. The Haar wavelet is also the simplest possible wavelet. The technical disadvantage of the Haar wavelet is that it is not continuous, and therefore not differentiable. This property can, however, be an advantage for the analysis of signals with sudden transitions, such as monitoring of tool failure in machines.

B. Daubechie wavelet

In general the Daubechies wavelets are chosen to have the highest number A of vanishing moments, (this does not imply the best smoothness) for given support width N=2A, and among the 2^{A-1} possible solutions the one is chosen whose scaling filter has extremal phase. The wavelet transform is also easy to put into practice using the fast wavelet transform. Daubechies wavelets are widely used in solving a broad range of problems, e.g. self-similarity properties of a signal or fractal problems, signal discontinuities, etc.

C. Biorthogonal Wavelet

Biorthogonal wavelets extend the families of orthogonal wavelets. It is a well-known fact in the filter theory community that symmetry and perfect reconstruction are incompatible (except for the Haar wavelet) when the same FIR filters are used for decomposition and for reconstruction process. To circumvent this difficulty two wavelets are introduced instead of one.

D. Coiflet wavelet

Coiflets are discrete wavelets designed by Ingrid Daubechies, at the request of Ronald Coifman, to have scaling functions with vanishing moments. The wavelet is near symmetric, their wavelet functions have N/3 vanishing moments and scaling functions N/3 - 1, and has been used in many applications using Calderón-Zygmund Operators. Both the scaling function (low-pass filter) and the wavelet function (High-Pass Filter) must be normalised by a factor $1/\sqrt{2}$. Below are the coefficients for the scaling functions for C6-30. The wavelet coefficients are derived by reversing the order of the scaling function coefficients and then reversing the sign of every second one (ie. C6 wavelet = $\{-0.022140543057, 0.102859456942, 0.544281086116, \}$ $-1.205718913884, 0.477859456942, 0.102859456942\}).$ Mathematically, this looks like $B_k = (-1)^k C_{N-1-k}$ where k is the coefficient index, B is a wavelet coefficient and C a



scaling function coefficient. N is the wavelet index, ie 6 for C6.

E. Symlet wavelet

Symlets constitute a family of almost symmetric wavelets proposed by Daubechies by modifying the construction of the *dbN*. Apart from the symmetry, the other properties of the two families are similar. Symlets of orders 2 to 8 (*sym1* is simply the Haar wavelet). The idea of construction consists of re-using the m_0 function introduced for *dbN*, considering $|m_0(w)|^2$ as a function W of the variable $z = e^{iw}$. We can factorize W in various manners in the form of W(z) $=U(z)U(z^{-1})$, since the roots of W with module different from 1 go in pairs: if z_1 is a root then z_1^{-1} is also a root. By constructing U so that its roots are all of module < 1 we construct the Daubechies wavelets *dbN*. The filter U has a minimal phase. Another option, attained by optimizing factorization so that the filter U has an almost linear phase, produces much more symmetric filters: the symlets.

IV. LIFTING BASED WAVELET TRANSFORMS

Every finite filter wavelet can be factored into lifting steps, and the lifting strategy is a highly non-unique process. The basic principle of the lifting scheme is to break up the polyphase matrices for the wavelet filters into a sequence of upper and lower triangular matrices and convert the filter implementation into banded matrix multiplication.

The (5,3) wavelet transform is adopted in JPEG2000 standard to implement lossless compression of image, which can be obtained by one stage of lifting. The conventional lifting factorization for the forward transform of (5,3) filters is given.

$$\overline{p}_{1}(z) = \begin{bmatrix} 1 & \alpha(1+z^{-1}) \\ 0 & 1 \end{bmatrix} \begin{bmatrix} 1 & 0 \\ \beta(1+z)0 & 1 \end{bmatrix}$$

where $\alpha = -\frac{1}{2}$, $\beta = \frac{1}{4}$. The implementation of (5,3) wavelet transform can also be represented by using mathematical notations as follows:

$$H(n) = x(2n+1) + \alpha(x(2n) + x(2n+2))$$

$$L(n) = x(2n) + \beta (H(n) + H(n-1))$$

where H and L represent the high and low frequency components of input signal respectively. CDF(9-7) wavelet transform is commonly regarded to have good performance in image compression and released as a default for wavelet transform in JPEG2000.Its analysis filter $\overline{h}(n)$ has 9 coefficients, while synthesis filter h(n) has 7 coefficients, both high-pass filters $\overline{g}(n)$ and g(n) hold 4 order vanishing moments. The analysis filter can be factorized as follow:

$$\overline{p}_{2}(z) = \begin{bmatrix} 1 & \alpha(1+z^{-1}) \\ 0 & 1 \end{bmatrix} \begin{bmatrix} 1 & 0 \\ \beta(1+z) & 1 \end{bmatrix}$$
$$\begin{bmatrix} 1 & \gamma(1+z^{-1}) \\ 0 & 1 \end{bmatrix} \begin{bmatrix} 1 & 0 \\ \delta(1+z) & 1 \end{bmatrix} \begin{bmatrix} \zeta & 0 \\ 0 & 1/\zeta \end{bmatrix}$$

where $\alpha, \beta, \gamma, \delta$ and ς are constant values.

Hence, it is indicated that CDF((9,7)) wavelet transform can be obtained by using two lifting steps with an additional scale multiplication, and similarly can leads to the following implementation by using mathematical notations:

$$\begin{split} & L^{(0)}\left(n\right) = x(2n), \, H^{(0)}\left(n\right) = x(2n+1); \\ & H^{(1)}(n) = H^{(0)}\left(n\right) + \alpha \left(L^{(0)}\left(n\right) + L^{(0)}\left(n+1\right)\right), \\ & L^{(1)}\left(n\right) = L^{(0)}\left(n\right) + \beta \left(H^{(1)}(n) + H^{(1)}(n-1)\right); \\ & H^{(2)}(n) = H^{(1)}\left(n\right) + \gamma \left(L^{(1)}\left(n\right) + L^{(1)}\left(n+1\right)\right), \\ & L^{(2)}\left(n\right) = L^{(1)}\left(n\right) + \delta \left(H^{(2)}(n) + H^{(2)}(n-1)\right); \end{split}$$

 $H(n) = H^{(2)}(n) / \mathcal{G}$, $L(n) = \mathcal{G} L^{(2)}(n)$

where H and L represent also the high and low frequency component of input signal respectively. The Discrete Wavelet Transform (DWT) has gained wide popularity due to its excellent decorrelation property, as a consequence many modern image and video compression systems embody the DWT as transform stage.

It is widely recognized that the (9,7) filters are among the best filters for wavelet based image compression. In fact the JPEG2000 image coding standard employs the (9,7) filters as the default wavelet filters for lossy compression, fostering many research efforts in the development of fast and efficient hardware codes. The performance of a hardware implementation of the (9,7) filter bank depends on the accuracy with which filter coefficients are represented. However high precision representation increases hardware resource and processing time. To reduce the complexity of the (9,7) filters the lifting scheme can adopted. Unfortunately the lifting scheme increases hardware timing accumulation due to its serial nature, so that for certain applications it cannot be employed. The flipping structure is an attractive alternative to the standard lifting scheme DWT, since it reduces timing accumulation, however it still requires multiplication.

Complexity reduction can be achieved resorting to a filter bank implementation, in particularly very good results can be obtained with the cascaded method proposed in [22]. The basic idea described in [22] is to minimize the number of bit required to represent the (9,7) coefficients. Since this operation would move filters zeros from their original position, the authors modify some terms to account for zeros compensation. Currently the compatibility of low complexity (9,7) filters implementation with floating point ones has not been stressed yet.

A. (9,7) wavelet filter Implementation



Since the lifting structure of (9,7) filter is very regular and typical, it is useful to examine its conventional lifting-based architecture and the flipping structure. The lifting-based architecture, as shown in Fig. 1, needs only four multipliers, eight adders, and four registers with a critical path of 4Tm +8Ta. This critical path can be reduced to Tm + 2Ta by cutting four pipelining stages with six additional registers, as shown in Fig. 2. Moreover, 32 registers can be used for fully pipelining such as to minimize the critical path to a multiplier delay. An efficient flipping structure is designed for the (9,7) filter, as shown in Fig. 3, by flipping all computing units. The shifters are designed to make all multiplication coefficients smaller than one such that the outputs of multipliers will not overflow. The critical path of this flipping structure is only Tm + 5Ta without any additional hardware cost over Fig. 1.

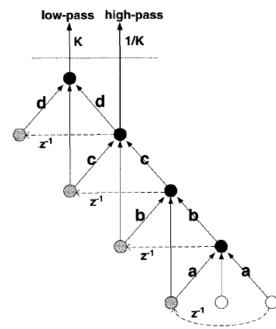


Fig. 1. Signal flow graph for lifting based architecture

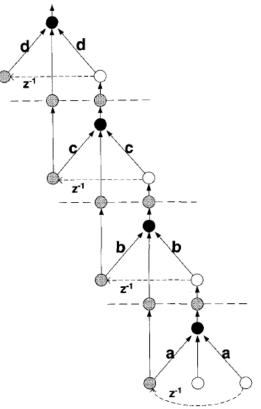


Fig. 2. Pipelining for stages for Fig. 1

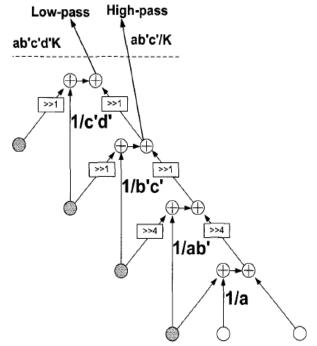


Fig. 3. Flipping Structure for (9,7) filter



V. SIMULATION RESULTS

In this section, different types of wavelets are considered for image compression. Here the major concentration is to verify the comparison between Classical wavelets and Lifting based wavelets. Classical wavelets considered in this work are Haar wavelet, Daubechie wavelet, Biorthognal wavelet, Demeyer wavelet, Coiflet wavelet and Symlet wavelet. Lifting based wavelet transforms considered are (5,3) and (9,7). Wide range of images, including both color and gray scale images were considered. The algorithms are implemented in MATLAB. The GUI used in the work was given in the figure 4. The above techniques are applied on number of images and the simulation results on cameraman image are shown in table I. The performance of Classical and lifting based wavelet transforms on Cameraman images was analysed and plotted in figure 5.

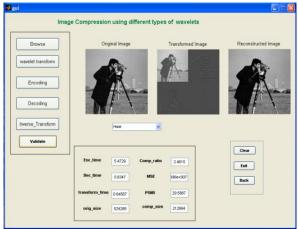


Fig. 4. Sample Screen Shot of GUI (MATLAB)

| Table I: Performance comparison between Classical and Lifting based wavelet transforms on 'Cameraman' (Gray) image. | | | | | | | | | |
|---|--------------------------|---------|---------------|------------------|---------|---------|---------|--|--------------------|
| | CLASSICAL WAVELETS | | | | | | | LIFTING BASED WAVELET TRANSFORMS | |
| INPUT IMAGE | PERFORMANCE CRITERION | HAAR | DAUBECH IE | BIORTHOGO NAL | DEMEYER | COIFLET | SYMLET | | (9,7) TRANSFORM |
| CAMERAMAN (Gray) | COMP_RATIO | 2.4615 | 2.1942 | 2.2486 | 1.1974 | 1.8907 | 2.0934 | 7.9784 | 9.8814 |
| | MSE(dB) | 5.91496 | 6.625 | 9.4120 | 7.1211 | 3.20903 | 6.90566 | 7.32437 | 12.3477 |
| | PSNR(dB) | 29.5887 | 30.0811 | 31.606 | 30.3947 | 46.9329 | 30.2612 | 39.51712 | 37.2489 |

Table I: Performance comparison between Classical and Lifting based wavelet transforms on 'Cameraman' (Gray) image.

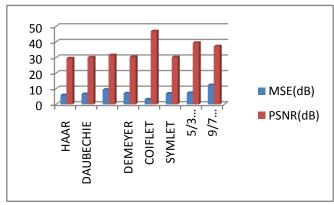


Fig. 5. Performance of different Wavelets on "Cameraman" image.

VI. CONCLUSIONS

In this paper, the compression performance of Classical and lifting based wavelet transforms was presented. Haar wavelet, Daubechie wavelet, Coiflet wavelet, Demeyer wavelet, and Symlet wavelets are considered under Classical

wavelet category; (5,3) and (9,7) lifting based wavelets are considered under Lifting based wavelet transform category. All the Classical wavelets produced less PSNR around 30dB and less compression ratio around 2bpp. But, Coiflet wavelet produced high PSNR around 47dB, but at low compression ratio in the ranges of only 2bpp. The lifting based wavelet transforms produced high PSNR and compression ratio. The PSNR is above 40dB and compression ratio is around 8bpp. From the above discussion, one can say that the lifting based wavelets outperform the classical wavelets.

REFERENCES

[1] I. JTC1/SC29/WG1, "JPEG 2000 – lossless and lossy compression of continuous- tone and bi-level still images", Part 1: Minimum decoder. Final committee draft, Version 1.0., March 2000.

[2] G.Wallace, "The JPEG still picture compression standard", IEEE TCE, 38, 1992.

[3] Independent JPEG Group, version 6a:http://www.ijg.org.

[4] G. K. Wallace, "The JPEG still picture compression standard", in *IEEE Transactions on Circuits and Systems for Video Technology*, vol. 6, June 1996.



[5] O. K. Al-Shaykh, "JPEG-2000: A new still image compression standard", in *Conference Record of Thirty-Second Asilomar Conference on Signals Systems and Computers*, vol. 1, pp. 99-103, 1998.

[6] JPEG2000, http://www.jpeg.org/JPEG2000.htm.

[7] Moving Picture Expert Group Standard, *http://www.mpeg.org/MPEG/index.html.*

[8] L.Szu Y.Sheng, "Wavelet processing and optics", IEEE 84(5), 1996, pp. 720–732 Imaging, October 1999, Vol.7 (4).

[9] M.Borland, "Wavelet in image communication", Elsevier 1994.

[10] Charles Hsu et al., 1999, "Wavelet brass boards for live video via ratio", Journal of Electronic Imaging, Vol. 7(4).

[11] O.Strome et al, 1997, "Study of wavelet decompositions for image/video compression by software codecs", IEEE, pp. 125–132.

[12] W. Sweldens, 1997, "The lifting scheme: A construction of second generation wavelets", SIAM J. Math. Anal., Vol.29 (2), pp.511–546.

[13] I. Daubechies, W. Sweldens, 1998, "Factoring wavelet into lifting steps", J. Fourier Anal. Appl., Vol.4 (3), pp.247–269.

[14] D. Taubman "Adaptive non-separable lifting transforms for image

compression", in Proc. Int. Conf. Image Processing, Kobe, Japan, Oct.1999.

[15] A. Gouze, M. Antonini, M. Barland, 2000, "Quincunx lifting scheme for lossy image compression", IEEE, pp. 665–668.

[16] A. Gouze, M. Antonini, M. Barland, Benoit Macq, 2004, "Design of signal –adapted multidimensional lifting scheme for lossy coding", IEEE Trans. on Image Processing, Vol.13 (12), pp. 1589–1603.

[17] R.L. Caypoole, G.M. Davis, W. Sweldens, and R.Gboranuk, 2003, "Nonlinear wavelet transforms for image coding via lifting", IEEE Trans. on Image Processing, Vol.12, pp. 1149–1459.

[18] Ömer Nezih Gerek, A.Enisçetin, 2000, "Adaptive polyphase decomposition structure for image compression", IEEE Trans. on Image Processing, Vol.9 (10).

[19] N.V. Boulgouris, Dimitrios Tzavaras and Michael Gerassiomos Strintzis, 2001, "Lossless image compression based on optimal prediction, adaptive lifting and conditional arithmetic coding", IEEE Transaction on Image Processing, Vol.10 (1), pp. 1–14.

[20] G. Piella, H.J.A.M. Heijmans "Adaptive lifting scheme with perfect reconstruction", IEEE Trans. on Signal Processing, Vol.50 (7), July 2002, pp. 1620–1630.

[21] G. Piella, B. Pesquet-Popescu, H.J.A.M. Heijmans, 2002, "Adaptive update lifting with a decision rule based on derivative filters", IEEE Signal Processing Letters, Vol.9 (10).

[22] K. A. Kotteri, A. E. Bell, and J. E. Carletta, "Design of multiplierless, high-performance, wavelet filter banks with image compression applications," *IEEE Tran. On Circuits and Systems-I*, vol. 51, no. 3, pp. 483.494, Mar. 2004.



M.S. Abdullah is doing his Master of Technology in QUBA College of Engineering, Venkatachalam affiliated to JNTUA, Anantapuramu. He completed his Bachelors in Electronics and Communication Engineering in Gokula Krishna College of Engineering, Sullurpet in 2005. He has more than 6 years of teaching experience. He worked as Lecturer in Alhuda

Polytechnic College, Nellore, as an Asst. Prof., in Aditya Engineering College, Kakinada and Priyadarshini College of Engineering College, Sullurpet. He has taught Electronic Devices and Circuits, Electromagnetic Waves and Transmission Lines, Antennas and Wave Propagation, TV Engineering, Linear IC & Applications, Probability Theory and Stochastic Processes, Telecommunication Switching Systems and Networks courses to Diploma and B.Tech students.